CN900 hardware Update detail

-. The main module updates

Open the Upgrade program of CN 900 PC

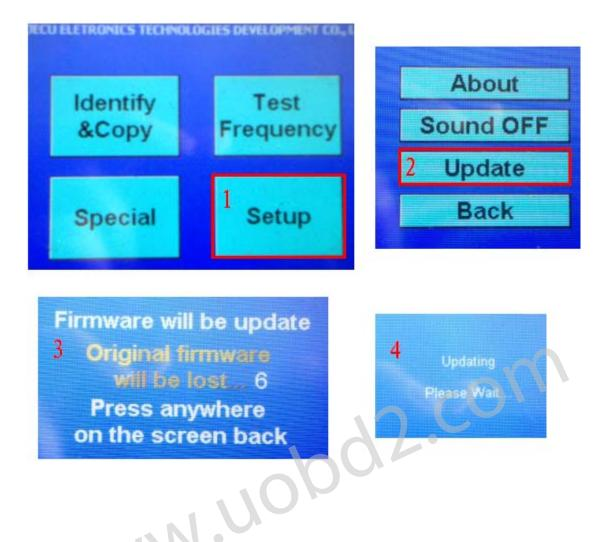
🎯 CN900 Firmware Updader - TJECU	
TJECU®	Connect
	Update
	Fast
62.	
Please Notice : must make Tick Fast	
1.Connect PC USB and turn on the power	of CN900.,Click
Connect .After then the CN900 will con	necting with the

.After then the CN900 will connecting with the update software. If connect successfully then the Lower right corner will show you the CN 900 version.

🍪 CN900 Firmware Updader - TJECU	
TJECU®	Connect
	Update
	✓ Fast
Hardware is Connected ! Version: 1.25.3.35	12:56:01 Software version 2.2
2.Click	and will download the update file from the
Web service. If it show you	100% then it means the update is successful.
🎯 CN900 Firmware Updader - TJECU	



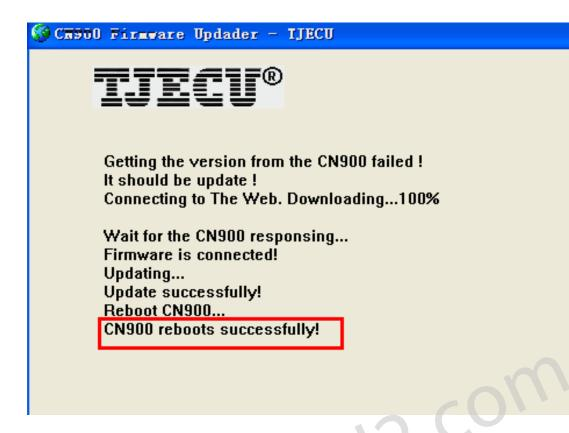
After you clink the Update button which show in the computer screen and then go back the to CN900 and follow the steps 1 and 2. So you click the Setup. And then click the Update .After you click the Update in the CN900 then you will see the step 3 and setp 4 show in the CN900 screen.



And the upgrade progress bar will show in the PC

CN900 Firmware Updader - IJECU	
Getting the version from the CN900 failed ! It should be update ! Connecting to The Web. Downloading100% Wait for the CN900 responsing Firmware is connected! Updating	Connect Update IV Fast
26%	

直至升级完成 The upgrade progress bar will complete 100%



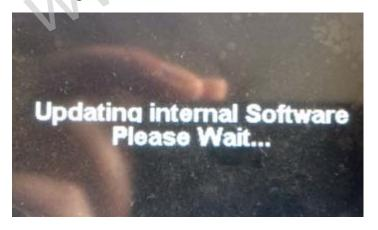
After you see CN900 reboots successfully so it means update successfully.

\square . The attached module upgrade update

1. Open the CN900 PC upgrade procedure

🚱 CN900 Firmware Updader - IJECU	
TJECU®	
	Connect
	Update
14:01:06 Softw	vare version 2.2
Please Notice : Do not make Tick Fast	2
2.First click Upda	

Upgrade progress bar will appear and CN900 screen will show you following information:



Turn off the CN900 power after 10 seconds and again turn on the power.

CN900 screen will show you following words:



3. Re-open the CN900 PC upgrade program



🚱 CN900 Firmware Updader - TJECU		
Connecting to Web Server. Please wait The internal software is updating. Downloading100% The internal software is updating. Please wait		Connect Update
26%		
Hardware is Connected ! Version: 1.25.3.35	14:06:48	Software version 2.2

The upgrade progress bar will complete 100%

The entire update process is complete!